

How to Create a Custom Quiz

This document contains instructions on creating a custom quiz within your course. You can create a quiz within any section of the course. First, you need to specify some initial settings for the quiz, such as the quiz name, and then you can add questions.

1. Navigate to the topic within the course in which you would like to place your quiz or test.

Virtual Mentor Lecture Series Videos Virtual Ride-Along Videos Virtual Ride-Along Videos Chapter 1 EMS Systems	Chapter 1 EMS Systems URLs: 7 EbookLT: 1 SCORM package: 1 Quiz: 1 Forum: 1 Assignment: 1 Progress: 0/10	Course metrics Only for teachers: Student engagement
Learning Objectives: Chapter 1 eBook: Chapter 1 Interactive Lecture: Chapter 1	Chapter 2 Workforce Safety and Wellness URLs:9 EbookLT:1 SCORM package:1 Progress:0/11	Upcoming events There are no upcoming events Go to calendar
Flashcards: Chapter 1 Audiobook: Chapter 1 Slides: Chapter 1 Lecture Outline: Chapter 1	Chapter 3 Medical, Legal, and Ethical Issues URLs: 7 EbookLT: 1 SCORM package: 1 Progress: 0 / 9	Activities Assignments Chats Chats Cate Ebook UTis Cate External tools E Forums
Case Studies: Chapter 1 Assessment in Action: Chapter 1 test	Chapter 4 Communications and Documentation URLs: 8 EbookLTI: 1 SCORM package: 1 Quiz: 1 Progress: 0/11	© Quizzes Resources SCORM packages Administration







2. Next, toggle on the course **Edit Mode** using the button at the top of the page (if it's not on already). The page is now enabled for editing, so you can rearrange elements, add activities or resources, and make other changes.

SONES & BARTLETT LEARNING Home	Dashboard My courses		🛛 🌲 RP 🗸 Edit mode 🌑
Course Settings	s Participants Grades Reports More -		
X Advanced Grading of Assignment	Navigate Premier Access for Emergency Care and Transportation of the Sick and Injured, 12e(2354FF- Giddings)	Course ID:2354FF	+ Add a block
Chapter 2 Workforce Safety and Wellness Learning Objectives: Chapter 2	+ Add a block		Course metrics +
eBook: Chapter 2	➤ Teaching Tools,	ł	Upcoming events 🕂 🌣 🗸
2 Flashcards: Chapter 2 Audiobook: Chapter 2	Announcements 🖌	ı	There are no upcoming events Go to calendar Activities + & ~
Slides: Chapter 2 Lecture Outline: Chapter 2 Case Studies: Chapter 2	(값 Manage eBook Groups 🖌	Mark as done	Activities + • • •

3. Scroll as needed to the bottom of the contents section and click Add an activity or resource.

Skill Drills: Chapter 2 🖋	Mark as done
Review key skills.	
Skill Evaluation Sheets: Chapter 2 🖋	Mark as done
Review the steps for performing key skills.	
Assessment in Action: Chapter 2 🖋	Mark as done
Apply what you have learned.	
+ Add an activity or resource	







4. A window opens, listing all the activities or resources you can add to the course. Select the **Quiz** option from the menu provided. A new quiz settings page opens, with the General section expanded by default.

Search					
All Activities	Resources				
G	2	Ø			
Assignment	Attendance	Chat	eBook chapter	File	Folder
☆ 0	☆ 0	☆ 0	☆ 0	☆ 0	☆ 🚯
Ę	تع ا		12		
					SCORM
Forum	Lesson ☆ 🚯	Page ☆ 🚯	Questionnaire	Quiz	package ☆ 🚯
чU	ш U	чU	чU	щU	ы U
ĨŢĨ					-
Text and media	_				
area	URL				
☆ 0	☆ 0				

5. The first field, Name, displays a **red exclamation icon**, indicating it is a required field you must complete to create the quiz. Enter a name for the quiz in the **Name** field. Enter a description, if desired, in the **Description field**. Use the toolbar at the top of the Description field to format the text and add hyperlinks, images, videos, or other media. If you want the description to appear on the course page, click the **Display description on course page checkbox** to add a checkmark.

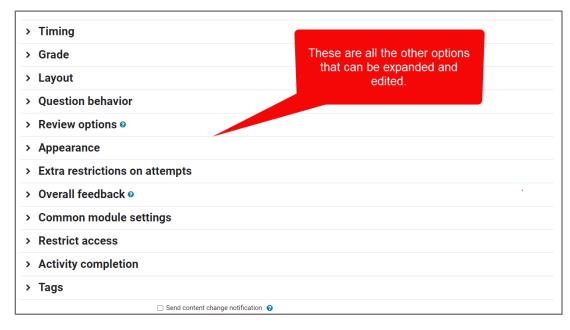
☑ Adding a new	w Quiz to Chapter 2 Workforce Safety and Wellness®	
∽ General		Expand all
Name	Chapter 2 Quiz	
Description	Image: Argon B Image: Imag	
> Timing		
> Grade		

CDX Learning Systems





6. Continue by scrolling down the page and expanding each section on the quiz settings page to toggle additional options as desired. The remaining steps below walk through frequently used options.



7. To set timing parameters, such as when students can open the quiz, when they must complete it, and how long they are able to spend on each attempt, expand the **Timing** section. For each setting you wish to set, first click the **Enable** checkbox to its right, then apply desired parameters. Ensure the Enable checkbox remains checked to apply the setting.

✓ Timing	
Open the quiz	 23 < June 2023 < 08 < 00 < iii 202 <iii <="" li=""> 2023 <iii <="" li=""> 202 <ii <<="" li=""></ii></ii></ii></ii></ii></ii></ii></ii></ii></ii></ii></ii></ii></ii></ii></ii></ii></ii></ii></ii></ii></ii></ii></ii></ii></ii></ii></ii></ii></ii></ii></ii></ii></ii></ii></ii></ii></ii></ii></ii></ii></ii></ii></ii></ii></ii></ii></ii></ii></ii></ii></ii></ii></ii></ii></ii></ii></ii></ii></ii></ii></ii></ii></ii></ii></ii></ii></ii></ii></ii></ii></ii></ii></ii></ii></ii></iii></iii></iii></iii></iii></iii></iii></iii></iii></iii></iii>
Close the quiz	30 ⇒ June ⇒ 2023 ⇒ 08 ⇒ 00 ⇒ image: Constraint of the second
Time limit	 Ø minutes ⇒ □ Enable
When time expires	Open attempts are submitted automatically
> Grade	
> Layout	







8. To set a minimum grade required for a student to pass the quiz, number of attempts they are allowed for the quiz, and how to calculate your students' final scores when more than one attempt is allowed, expand the **Grade** section and toggle these options as needed.

✓ Grade		
Grade category		Uncategorized \$
Grade to pass	•	70
Attempts allowed		Unlimited \$
Grading method	» (Highest grade ≑
> Layout		Average grade S First attempt Last attempt
> Question behavior		

9. To manage how and when students may review their quiz results, expand the **Review options** section and adjust settings as needed. Note, clicking the question mark bubbles for more information in this section is strongly recommended, as there are many options to choose from. For more detail on these options, please revisit our Training Library to view a document and/or recorded tutorial on the subject of managing how students review quiz results.

 Review opti 	ons 🛛		
During the attempt	Whether the student can review the attempt at all.	er the attempt	Later, while the quiz is still open Z The attempt Whether correct
Points 👔	Points		Points
Specific feedback	Specific feedba	ack	Specific feedback
General feedback		ack	✓ General feedback
🖉 Right answer 👩	🗹 Right answer		✓ Right answer
🗌 Overall feedback 🌘	Overall feedback	ck	Overall feedback
After the quiz is clo The attempt Whether correct Points Specific feedback General feedback Right answer Overall feedback	sed		







10. Additional **Quiz Settings** sections with options to consider include:

Section name	Options' functions
Layout	How many questions should appear on each page of the
	quiz, and how students can navigate through questions.
Question behavior	Whether and how to provide feedback on student
	attempts on a question, whether to allow multiple
	attempts, whether to shuffle answer choices, and
	whether each question builds on the previous one.
Review options	What feedback students can see, such as marks or the
	right answer, and when they can view the feedback,
	such as while attempting a quiz, after completing it, or
	after the quiz closes.
Appearance	Whether to show the user's picture, how to display
	decimal places in question grades, and whether to show
	other course blocks during attempts.
Extra restrictions on	Password and security requirements for accessing the
attempts	quiz, including an enforced delay between attempts,
	browser security and network access requirements.
Overall feedback	Set custom automated feedback for each grade range
	you wish to define.
Common module	Whether to show the quiz on the course page or hide it
settings	from students, whether to include an ID number, and
	whether to group the quiz (including the option to add
	group access restriction).
Restrict access	Restrictions based on specific course prerequisites
	including activity completion, dates, grade
	achievements, individual users, and complex
	combinations.
Activity completion	Whether and how to track and determine student
	completion of the quiz such as grade achievement,

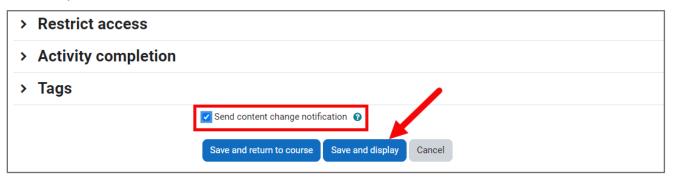
Technical Support: www.jblearning.com/techsupport | support@jblearning.com | 1-978-443-5000 | M-F 8:30am - 8:00pm





	number of attempts, and/or expected time for completion
	(soft deadline).
Tags	Apply custom or default tags to help categorize the quiz.

11. Once you've specified the desired settings, check the Send content change notification option to automatically alert course participants of the quiz creation or settings changes. Only users who can access the activity or resource will receive the notification. Once everything is finished, click Save and display. The quiz page appears, displaying key details about the quiz and a message that no questions have been added.



12. From here, click the **Add question** button. The quiz contents page will open, where you can now add and manage questions.

Chapter 2 Quiz
Navigate Premier Access for Emergency Care and Transportation of the Sick and Injured, 12e(2354FF-Gi > Chapter 2 Workforce Safety and Wellness Chapter 2 Quiz
Mark as done
Opened: Friday, June 23, 2023, 8:00 AM Closes: Friday, June 30, 2023, 8:00 AM
Chapter 2 quiz on Workplace Safety and Wellness. Please complete after submitting your Chapter 2 assignment.
Add question Grading method: Highest grade
Grade to pass: 70.00 out of 100.00
No questions have been added yet
Back to the course

CDX Learning Systems

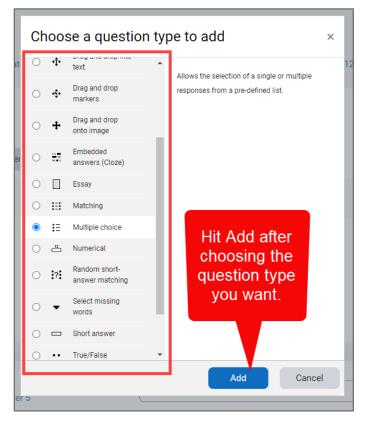




13. To the right of the page, click the blue Add dropdown, then select your preferred method for selecting questions. Choose a new question if you want to create a new question from scratch, from question bank if you want to choose questions from the current course test bank, or a random question if you want to pull random questions from a specified category within the course test bank.

Questions	
Questions: 0 Quiz open (closes 06/30/23, 08:00)	Maximum grade 100.00 Save
Repaginate Select multiple items	Total of points: 0.00
2	■ Shuffle Add + <u>a new</u> <u>guestion</u> + <u>from</u> <u>guestion bank</u> + <u>a random</u> <u>guestion</u>

14. If/when adding a new question, select the question type from the popup window and proceed by building the question. Ensure that you save your custom questions in a category location within the course test bank to easily keep track of them.



Technical Support: www.jblearning.com/techsupport | support@jblearning.com | 1-978-443-5000 | M-F 8:30am - 8:00pm





15. Using the [add] **from question bank** option opens a popup window where you may choose a test bank category from which to select questions by using the **Select a category** dropdown menu. Categories may be organized by chapter, lesson, and/or assessment type. The number of questions available in each category is listed parenthetically directly to its right. By default, all questions are unique to each category and do not repeat elsewhere in the test bank.

Select a category:		
Default for Advantage Access for En	nergency Care and Transportation of the Sick and Injured, Twelfth Editio 🖨	
Quiz: Chapter 5 Quiz		
Top for Chapter 5 Quiz		
Default for Chapter 5 Quiz		
	Emergency Care and Transportation of the Sick and Injured, 12e(2354FF-Gi	
	or Emergency Care and Transportation of the Sick and Injured, 12e(2354FF-Gido	dings
Default for Advantage Access for	Emergency Care and Transportation of the Sick and Injured, Twelfth Edition	
Quizzes		
Chapter 01 - Chapter Quiz (20)		
Chapter 02 - Chapter Quiz (20)		
Chapter 03 - Chapter Quiz (20)		
Chapter 04 - Chapter Quiz (20)		
Chapter 05 - Chapter Quiz (20)		
Chapter 06 - Chapter Quiz (20)		
Chapter 07 - Chapter Quiz (20)		
Chapter 08 - Chapter Quiz (20)		
Chapter (19 - Chapter ()uiz (20)		
Chapter 09 - Chapter Quiz (20)		
Chapter 10 - Chapter Quiz (20)		







16. Selecting a category displays its questions below within the popup. Use the checkboxes to the left of the questions to select them. To view a question in full detail, click the **preview** button or magnifying glass to its right.

Select a category: Chapter 05 - Chapter Quiz (20)	
Chapter 05 - Chapter Quiz (20)	
	\$
No tag filters applied	
Filter by tags Click here to choose the questions	
□ Show question text in the question li you want to add to the quiz/exam.	
Search options 🔻	
✓ Also show questions from subce	
Also show old questic	
+ Z = A 5-year-old boy has fallen and has a severe deformity of the forearm near the wrist. He has possi	ibly s
+ 🗹 😑 A diabetic patient has polydipsia. This means that she: Complexity_Difficult Ahead_9781284243789_Master	
+ . A fracture of the humerus just above the elbow would be described as a: Complexity_Moderate Ahead	
+ 🗹 😑 A patient has fractured both femurs. Anatomically, these injuries would be described as being: 😋	
+	
+	Ahe
+	Ahead
+ 🗆 😑 A young male jumped from a tree and landed feet first. Which aspect of his body has sustained the	e init
+ 🗆 😑 After applying a tourniquet, the injury from a patient's leg stops bleeding. This is called: Complexity	Moder
+ 🗆 \Xi 🛛 An intoxicated 40-year-old male is found lying face down. How would you document his body's po	sitio
+ 🗆 🚝 Enlargement of the liver is called: Complexity_Moderate Ahead_9781284243789_Master Tables Subject_Chapter_	5, Pag
+ 🗆 😑 In relation to the chest, the back is: Complexity_Moderate Ahead_9781284243789_Common Direction, Movement, a	an Su
+	Subje
+	nmon I
+	42437
+	ter_5,
Click here to preview the full question (and answers for multiple choice).	
question (and answers for multiple	0 0
question (and answers for multiple choice).	
question (and answers for multiple choice). Terminology Taxonomy_Recall Objective_5-3_Describe the following directional 1 A 5-year-old boy has fallen and has a severe means	Q
Terminology Taxonomy_Recall Objective_5-3_Describe the following directional 1 A 5-year-old boy has fallen and has a severe means of the humerus just above the elbow	Q Q
Terminology Taxonomy_Recall Objective_5-3_Describe the following directional () A 5-year-old boy has fallen and has a severe means of the humerus just above the elbow lowing directional () A patient has fractured both femurs	e e
Question (and answers for multiple choice). Terminology Taxonomy_Recall Objective_5-3_Describe the following directional A 5-year-old boy has fallen and has a severe means of the humerus just above the elbow forwing directional A patient has fractured both femurs eribe the prone, supine, Fowler, A patient in a semi-reclined position with the	0 0 0 0 0 0
Question (and answers for multiple choice). Terminology Taxonomy_Recall Objective_5-3_Describe the following directional 1 A 5-year-old boy has fallen and has a severe means of the humerus just above the elbow lowing directional 1 A patient has fractured both femurs oribe the prome, supine, Fowler. A patient in a semi-reclined position with the A patient with a pneumothorax has unilateral	6 6 6 6 6 6
Terminology Taxonomy_Recall Objective_5-5_Describe the following directional () A 5-year-old boy has fallen and has a severe means of the humerus just above the elbow Image: Comparison of the humerus just above the elbow rowing directional () A patient has fractured both femurs Image: Comparison of the humerus just above the elbow rowing directional () A patient in a semi-reclined position with the Image: Comparison of the humerus is a seni-reclined position with the a A patient with a pneumothorax has unilateral Image: Comparison of the following directional () A young male jumped from a tree and landed feet er applying a tourniquet, the injury from a Image: Comparison of the injury from a Image: Comparison of the injury from a	
Terminology Taxonomy_Recall Objective_5-5_Describe the following directional () A 5-year-old boy has fallen and has a severe means of the humerus just above the elbow for the humerus just above the elbow Image: State of the prone, supine, Fowler, A patient in a semi-reclined position with the of the the prone, supine, Fowler, A patient in a semi-reclined position with the A patient with a pneumothorax has unilateral nant patient is diagnosed with Endote the following directional) A young male jumped from a tree and landed feet	କ କ କ କ କ କ କ କ କ କ କ କ କ କ କ କ କ କ କ
Terminology Taxonomy_Recall Objective_5-5_Describe the following directional () A 5-year-old boy has fallen and has a severe means of the humerus just above the elbow Image: Comparison of the humerus just above the elbow rowing directional () A patient has fractured both femurs Image: Comparison of the humerus just above the elbow rowing directional () A patient in a semi-reclined position with the Image: Comparison of the humerus is a seni-reclined position with the a A patient with a pneumothorax has unilateral Image: Comparison of the following directional () A young male jumped from a tree and landed feet er applying a tourniquet, the injury from a Image: Comparison of the injury from a Image: Comparison of the injury from a	
Terminology Taxonomy_Recall Objective_5-5_Describe the following directional () A 5-year-old boy has fallen and has a severe means of the humerus just above the elbow Image: Comparison of the humerus just above the elbow rowing directional () A patient has fractured both femurs Image: Comparison of the humerus just above the elbow rowing directional () A patient in a semi-reclined position with the Image: Comparison of the humerus is a seni-reclined position with the a A patient with a pneumothorax has unilateral Image: Comparison of the following directional () A young male jumped from a tree and landed feet er applying a tourniquet, the injury from a Image: Comparison of the injury from a Image: Comparison of the injury from a	
Terminology Taxonomy_Recall Objective_5-3_Describe the following directional A 5-year-old boy has fallen and has a severe means of the humerus just above the elbow Image: Control of the humerus just above the elbow towing directional A patient has fractured both femurs Image: Control of the humerus just above the elbow towing directional A patient in a semi-reclined position with the A patient with a pneumothorax has unilateral a A patient with a pneumothorax has unilateral Image: Control of the following directional A young male jumped from a tree and landed feet er applying a tourniquet, the injury from a Image: Control of the prone, supine, Fowler An intoxicated 40-year-old male is found lying	
Terminology Taxonomy_Recall Objective_5-3_Describe the following directional A 5-year-old boy has fallen and has a severe means of the humerus just above the elbow Image: Comparison of the humerus just above the elbow towing directional A patient has fractured both femurs Image: Comparison of the humerus just above the elbow towing directional A patient in a semi-reclined position with the A patient with a pneumothorax has unilateral nant patient is diagnosed with Image: Comparison of the injury from a Image: Comparison of the injury from a scribe the prone, supine, Fowler An intoxicated 40-year-old male is found lying of from the body's midline Image: Comparison of the injury form a	ବ ତ ତ ତ ତ ତ ତ ତ ତ ତ ତ
Terminology Taxonomy_Recall Objective_5-3_Describe the following directional A 5-year-old boy has fallen and has a severe means of the humerus just above the elbow Image: Control of the humerus just above the elbow towing directional A patient has fractured both femurs Image: Control of the humerus just above the elbow towing directional A patient in a semi-reclined position with the A patient with a pneumothorax has unilateral a A patient with a pneumothorax has unilateral Image: Control of the following directional A young male jumped from a tree and landed feet er applying a tourniquet, the injury from a Image: Control of the prone, supine, Fowler An intoxicated 40-year-old male is found lying	

Technical Support: www.jblearning.com/techsupport | support@jblearning.com | 1-978-443-5000 | M-F 8:30am - 8:00pm





17. To quickly select all questions on the page at one time, click on the **Select all** checkbox at the top of this list. When satisfied with your selections, scroll down and click the **Add selected questions to the quiz button.**

Add fro	m the question bank at the end ×
□ Show	question text in the question list
_	how questions from subc Click to select all questions.
	Average Annual Annua
+ 🗹 🖂	A 5-year-old boy has fallen and has a severe deformity of the forearm near the wrist. He has possibly su
+ 🗹 :=	A diabetic patient has polydipsia. This means that she: Complexity_Difficult Ahead_9781284243789_Master Tables
+ 🛛 🗄	A fracture of the humerus just above the elbow would be described as a: Complexity_Moderate Ahead_978128
+ 🗹 🗄	A patient has fractured both femurs. Anatomically, these injuries would be described as being: Complexit
+ 🗹 🗄	A patient in a semi-reclined position with the head elevated to facilitate breathing is in the p
+ 🗹 🗄	A patient with a pneumothorax has unilateral chest expansion. This means that: Complexity_Moderate Ahea
+ 🛛 🗄	A pregnant patient is diagnosed with hyperemesis gravidarum. This means that: Complexity_Difficult Ahead
+ 🗹 🗄	A young male jumped from a tree and landed feet first. Which aspect of his body has sustained the initial
+ 🗹 🗄	After applying a tourniquet, the injury from a patient's leg stops bleeding. This is called: Complexity_Moder
+ 🗹 🗄	An intoxicated 40-year-old male is found lying face down. How would you document his body's position
+ 🗹 🗄	Enlargement of the liver is called: Complexity_Moderate Ahead_9781284243789_Master Tables Subject_Chapter_5, Page
+ 🛛 🗄	In relation to the chest, the back is: Complexity_Moderate Ahead_9781284243789_Common Direction, Movement, an Su
+ 🗹 🗄	In relation to the wrist, the elbow is: Complexity_Easy Ahead_9781284243789_Common Direction, Movement, an Subject
+ 🛛 🗄	Movement or motion away from the body's midline is called: Complexity_Easy Ahead_9781284243789_Common D
+ 🗹 🗄	The of the heart is the inferior portion of the ventricles. Complexity_Moderate Ahead_978128424378
+ 🛛 🗄	The term "pericardiocentesis" means: Complexity_Difficult Ahead_9781284243789_Master Tables Subject_Chapter_5, F
+ 🗹 🗄	The term "supraventricular tachycardia" means: Complexity_Difficult Ahead_9781284243789_Master Tables Subject
+ 🗹 🗄	The topographic term used to describe the location of body parts that are closer toward the midline of t
+ 🗹 🗄	The topographic term used to describe the parts of the body that are nearer to the feet is: Complexity_Easy
+ 🗹 🗄	Which of the following anatomic terms is synonymous with the word "dorsal"? Complexity_Moderate Ahead_
Add sel	ected questions to the quiz

18. To add a specified number of questions to the quiz at random, choose the third **Add** option for [adding] **a random question.**

Questio	ons		
Questions: 0 T	his quiz is open	Maximum grade	e 100.00 Save
Repaginate	Select multiple items		Total of points: 0.00
2			🗌 Shuffle 😧
			Add ~
			a new uestion
			from
			uestion bank
			a random
			<u>uestion</u>

CDX Learning Systems





19. Use the **Category** dropdown menu from the popup window to select the bank's category from which you wish to draw questions. Then specify the number of questions you wish you to randomly include from the designated category using the **Number of random questions** dropdown. Make sure you do not choose a number that exceeds the number of questions available in the selected category.

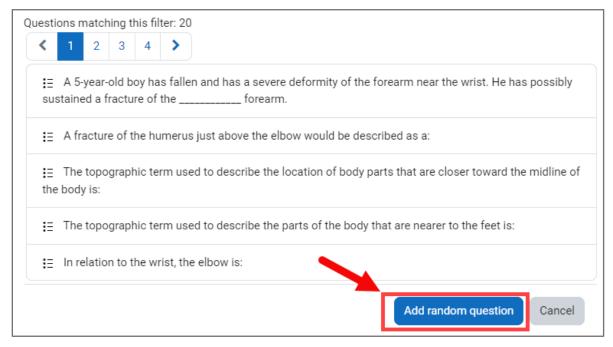
Add a random que	stion at the end	×
Existing category	New category	
Random ques	stion from an existing category	
Category	Chapter 05 - Chapter Quiz (20)	•
	Include questions from subcategories too	-1
Tags	Any tags	
	Search 🔻	
Number of random questions	10 🗢	
Questions matching thi	4 >	
	y has fallen and has a severe deformity of the forearm near the wrist. He has possibly e of the forearm.	
₽ A fracture of the	e humerus just above the elbow would be described as a:	
the body is:	c term used to describe the location of body parts that are closer toward the midline of	
⋮⊒ The topographi	c term used to describe the parts of the body that are nearer to the feet is:	
E In relation to th	e wrist, the elbow is:	
	Add random question Cancel	_

Technical Support: www.jblearning.com/techsupport | support@jblearning.com | 1-978-443-5000 | M-F 8:30am - 8:00pm





20. After making the desired selections, scroll down and click the Add random question button. Note, any random question added functions as a placeholder for a question that will be randomly selected from the specified category for every individual attempt. In other words, the questions will vary between attempts.



21. Continue adding questions to the quiz using your preferred options. When finished, choose whether to shuffle the selected questions' sequence for each individual attempt by toggling the Shuffle checkbox. You may also Delete questions using the trash icon to their right and drag and drop individual questions to adjust their sequence using the compass arrow to their left. If you rearrange question sequencing, click the Repaginate button when done to evenly distribute them according to the quiz page settings.

Questions		
Questions: 10 This quiz is open		imum grade 100.00 Save
Repaginate Select multiple items	questions randomly every time a new attempt is	Total of points: 10.00
Drag and drop to move questions around.	started.	☐ Shuffle ? Add ~
1 🕸 🕸 Random (Chapter 05 - Chapter Quiz) (See guestions)	Click to delete questions	☎ 1.00 🖉
Page 2	from the quiz.	<u>Add</u> ~
		☎ 1.00 🖉
Page 3		<u>Add</u> ✓
		â 1.00 🖉

Technical Support: www.jblearning.com/techsupport | support@jblearning.com | 1-978-443-5000 | M-F 8:30am - 8:00pm

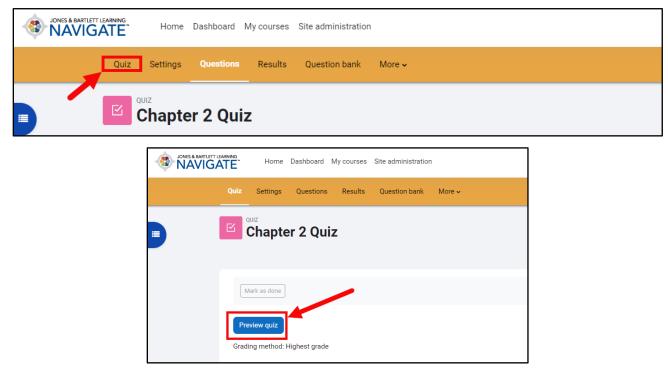




22. All questions added are automatically saved as they are populated to the body of the quiz. The **Save** button on the quiz page only applies in the event you choose to change the **Maximum grade** field which determines the number of points the quiz is worth in the gradebook.

	s: 5 This quiz is closed nate Select multiple items	"Save" only needs to I changed the Maxir		Maximum grade	100 Total	.00 Save
🖍 Page 1	1					Shuffle 😧
÷	1 := 🌣 <u>A critical incident stress d</u>	ebriefing should be conducted no longer than	hours following the incident. A critic	Always latest 🗸	Û	1.00 🗶
Page 2	2					Add ~
	2 E Characteristics of eustress	s following dispatch to a high-speed motor vehicle	e collision may include: Characteristics of	Always latest 🖌 🍳	Ŵ	1.00 🖉
¥ Page 3	3					Add v
	3 E 🌣 Hazards that are associate	ed with a structural fire include all of the following	, except: Hazards that are associated wit	Always latest 🖌 🍳	Ŵ	1.00 🧷
* Page 4	4					Add ~
	4 🗄 🏟 Quid pro quo, a type of sex	<mark>ual harassment, occurs when the harasser:</mark> Quid p	pro quo, a type of sexual harassment,	Always latest 🖌 🍳	Ŵ	1.00 🧷
Page S	5					Add v
÷	5 E 🌣 The most effective way to	preserve your own body heat when functioning in	cold, wet weather is to: The _most_ effec	Always latest 🖌 🍳	Ŵ	1.00 🧷
						Add v

23. When you are satisfied with the questions you have added, you may return to any other course page and continue your work. You may also preview the quiz by returning to the main quiz page by clicking Quiz from the navigation bar, and then the Preview quiz option.



CDX Learning Systems



